

Citation:

Surr, C and Lilley-Kelly, A and Graham, L and Walwyn, R and Cicero, R and Griffiths, A and Creese, B and Garrod, L (2015) Complexities of trial recruitment in the care home setting: an illustration via the DCM (TM) epic (dementia care mapping (TM) : to enable person-centred care in care homes) trial. In: UNSPECIFIED.

Link to Leeds Beckett Repository record: https://eprints.leedsbeckett.ac.uk/id/eprint/4200/

Document Version:
Conference or Workshop Item (Published Version)

Creative Commons: Attribution 4.0

The aim of the Leeds Beckett Repository is to provide open access to our research, as required by funder policies and permitted by publishers and copyright law.

The Leeds Beckett repository holds a wide range of publications, each of which has been checked for copyright and the relevant embargo period has been applied by the Research Services team.

We operate on a standard take-down policy. If you are the author or publisher of an output and you would like it removed from the repository, please contact us and we will investigate on a case-by-case basis.

Each thesis in the repository has been cleared where necessary by the author for third party copyright. If you would like a thesis to be removed from the repository or believe there is an issue with copyright, please contact us on openaccess@leedsbeckett.ac.uk and we will investigate on a case-by-case basis.




Complexities of trial recruitment in the care home setting: an illustration via the EPIC trial

K Burton¹, A Lilley-Kelly¹, L Graham¹, R Walwyn¹, R Cicero¹, B Creese², L Garrod³, A W Griffiths⁴, C Surr⁴

1 Leeds Institute of Clinical Trials Research, ²Kings College London, ³Oxford Health NHS Foundation Trust, ⁴Leeds Beckett University













Background

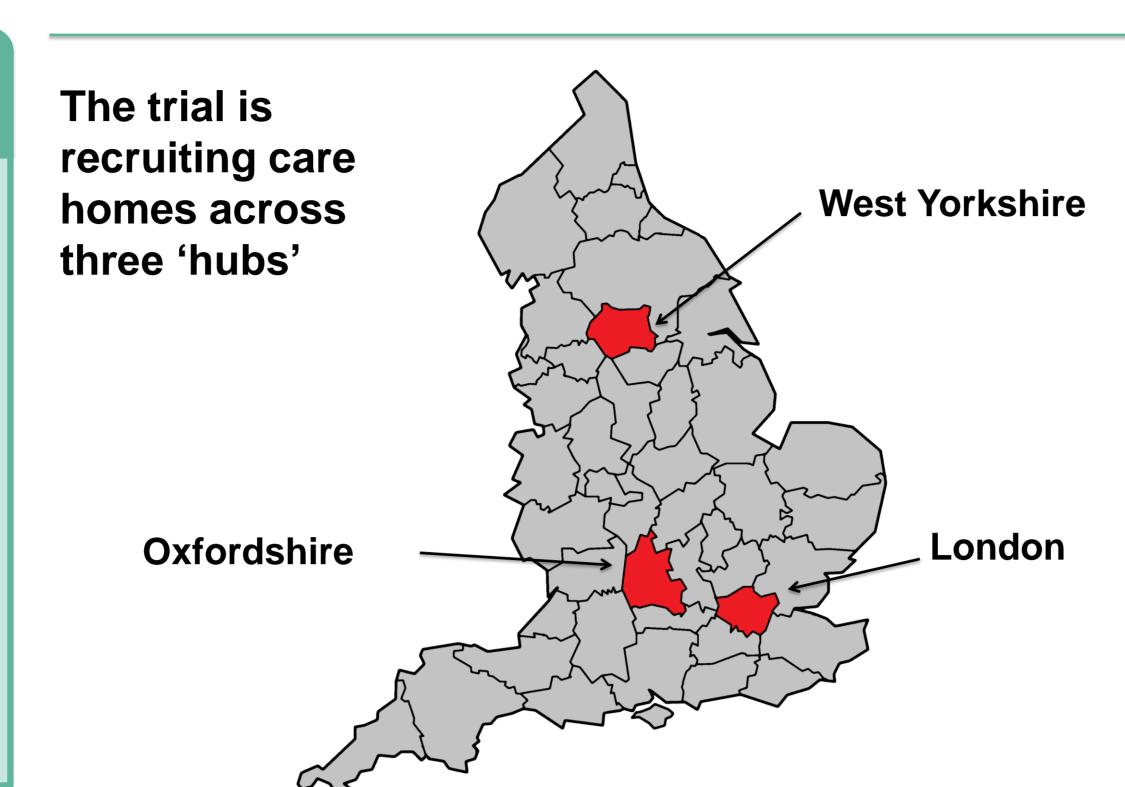
- The DCM™ EPIC Trial aims to evaluate the clinical-, and cost-effectiveness of Dementia Care Mapping™ in addition to Usual Care vs. Usual Care alone for people with dementia living in care homes in England.
- The trial aims to recruit 50 care homes (750 residents) over a 15 month period (to end of 2015).
- Conducting trials in care homes, however, comes with a number of challenges which are explored below.

Care Home Selection

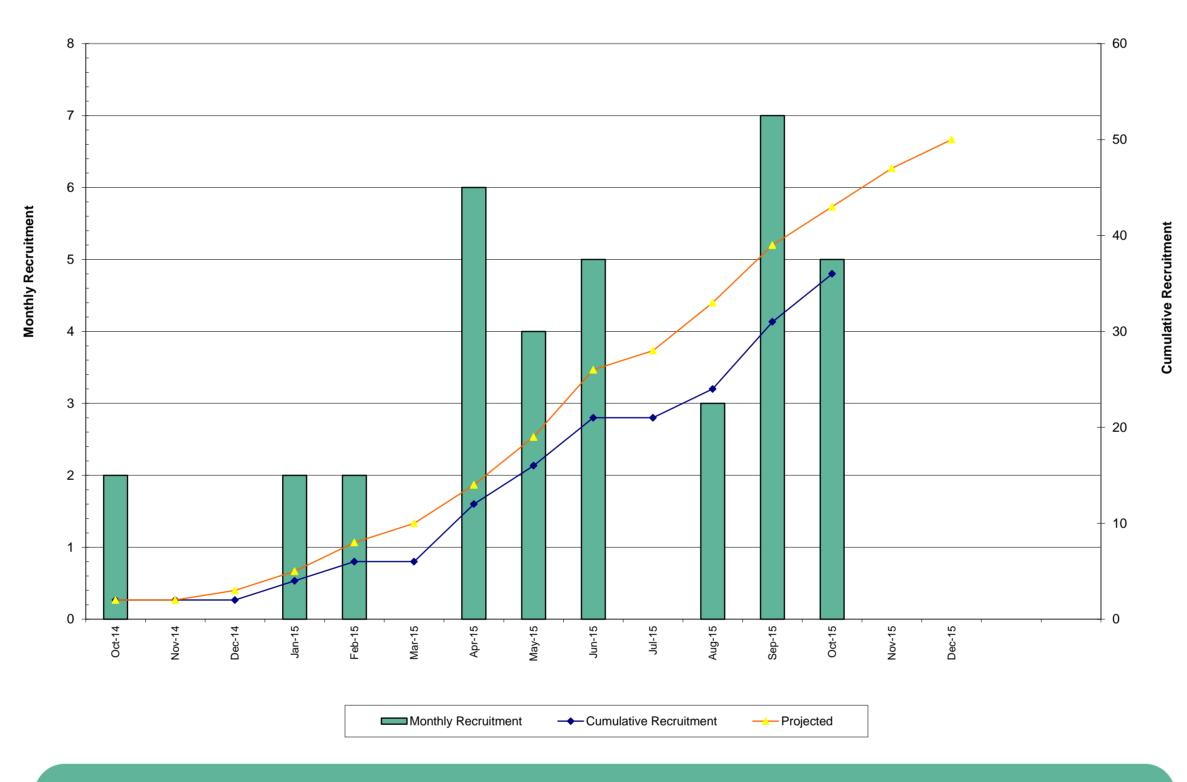
- There are over 17,000 care homes in England (www.CQC.org.uk) offering a significantly larger pool of 'services' than a 'standard' NHS-based trial.
- To ensure generalisability of results, the care homes were selected for invitation to participate via a stratified random sample of a known sampling frame.
- This was done by:
 - 1) Defining 'catchment areas' around each of the 3 participating 'hubs' (W Yorkshire, London, Oxfordshire)
 - 2) Screening for initial eligibility using publicly accessible data (CQC)
 - 3) Randomly ordered listings of all eligible care homes within each area were produced
 - 4) Batches of care homes were sent trial information and followed up by researchers (who then screened for full eligibility).
- Note: Whilst this is a time consuming and relatively onerous process, it ensured that there was no selection bias over the homes chosen to participate and has allowed the trial team to identify and consent eligible homes from this large pool of possible homes relatively quickly.

Consent in The Context of the Mental Capacity Act

- Given the target population for the trial (care home residents with dementia), a significant proportion of potential participants are deemed to lack capacity at screening, in accordance with the Mental Capacity Act 2005.
- For those eligible residents who are assessed as lacking capacity, a 'Personal Consultee' is appointed who can be consulted about what the residents' wishes would be if they had capacity. Where there is no one able or willing to take on this role, another independent person (a member of the care home staff not involved in the research in any way) who knows the resident well is appointed as a 'Nominated Consultee'.
- Whilst this process adds substantial time to the consenting process, it ensures all relevant parties have been appropriately consulted prior to obtaining consent.



All 50 care homes have been identified and have agreed to take part. The trial is recruiting slightly behind target, but is still on course to randomise all 50 homes in line with the initial target.

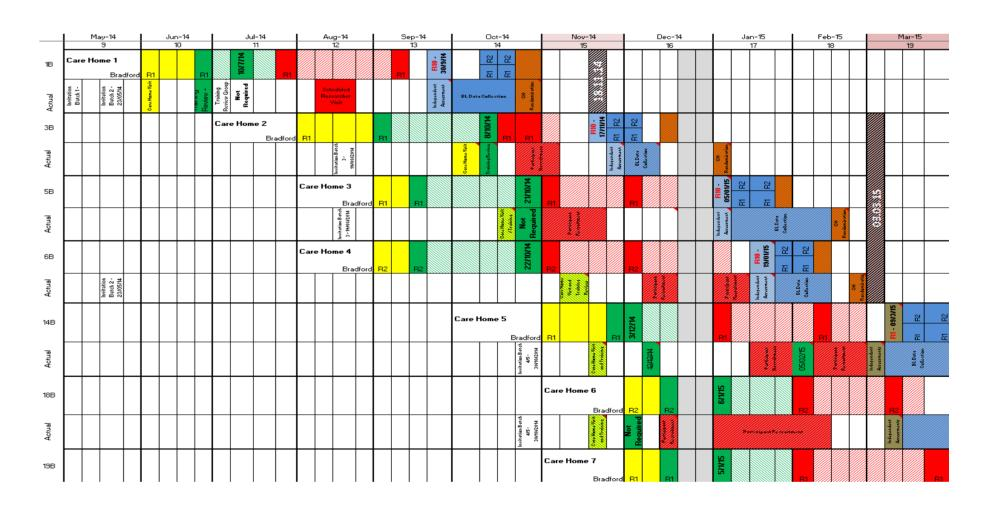


Selection and Involvement of Participants

- Trial participation involves more than just the care home themselves, so as well as 'consenting' eligible care homes, the trial is also recruiting:
 - 1) Care home residents with dementia
 - 2) A staff proxy informant for each resident
 - 3) A relative / friend proxy informant for each resident (if available and willing)
 - 4) Two mappers at each home, to be trained and deliver the DCM™ intervention, if randomised to the DCM™ arm
- 5) All care home staff are then given a questionnaire booklet to complete.
- Eligibility must be confirmed for all 'roles', and fully informed consent must be obtained. This involves complex, lengthy discussions with all parties and provision of tailored information sheets specific to each 'role'.
- Whilst identifying staff proxy informants is relatively straightforward, relative / friend proxy informants are, in some cases, a little more difficult. Relative / friends are not always present in the home during the researcher visit, and researchers are therefore reliant on care homes posting the trial materials out directly to the relative / friends, as the researcher has no consent to access their details at this point. This has the potential for delays.
- Appropriate mapper selection is vital to ensure the intervention can be delivered in the homes. Thus selected mappers have to posses certain skills and capabilities to enable them to take on this role. Detailed discussions take place between consented mappers and trial experts to ensure suitability, which can again add to the time needed for recruitment.

Scheduling Researcher Time

- As with all trials, DCM™ EPIC has only a finite number of researchers and resources. Thus the trial team needed to ensure there was enough manpower to undertake screening, consent, recruitment, baseline and follow-up data collection (at 6- and 16-months postrandomisation).
- A staggered recruitment schedule was devised and 'slots' were allocated for each hub - both 1) as already stated, to ensure there is enough manpower to cover all care home visits, and 2) to ensure there were enough places available on DCM™ courses to accommodate recruited mappers (homes are allocated to the DCM™ plus usual care arm of the trial at a ratio of 3:2)
- A schedule, as per the below, was devised for each of the hubs (and overall) to manage this workload. Each home has a 'planned' and then actual line, which gives at-a-glance visualisation of slippages occurring as a result of delays at various points in the process.
- This has been an invaluable way of scheduling in workload across the hubs and managing delays in real time - switching care home slots, as required, and ensuring all homes are randomised in time ahead of their allocated DCM™ course.



Discussion

- Carrying out research in the care home environment can have many complex challenges.
- Each stage, from initial selection of services invited to participate, through to recruitment of participants, requires careful thought and planning at the outset to ensure the trial can be successfully implemented within the time constraints of the grant funding.
- Inclusion of participants with diminished capacity brings with it additional challenges, but again careful consideration and anticipation of potential problems early on in the life of the trial mean that any issues encountered are dealt with swiftly.
- Care homes offer a diverse environment in which to carry out research, and growing interest and enthusiasm within care home teams means challenges encountered needn't be a barrier to successful implementation of trials.
- Care home research is essential to fully understand care needs. The EPIC trial illustrates that it can be done.